## **Making Movies**

## **Crayola Crew** Creative Thinking Sheet






**RESPOND** to the Crayola Crew video in which they are making a movie. Come up with your own movie ideas including a story, script, and costume ideas.





**CREATE** a three-part storyboard sketch that shows your original movie's beginning, middle, and end. Under each frame, draft dialogue to go with the image. Consider some colorful costumes that could bring your story to life.



## SKETCH A SCENE FOR YOUR STORY'S BEGINNING, MIDDLE, AND END, AND WRITE DIALOGUE FOR EACH SCENE.









**PRESENT** your movie storyboard and ask for feedback. Could you add special effects (the way Crayola Crew planned to use a fan and streamers to show movement)?

**CONNECT** your original ideas with the suggestions others had to revise your movie-making plans. As the Crayola Crew said, it takes time to improve ideas and include many great ideas into movie production.

**Note for parents:** Share children's artwork on social media using **#StayCreative** 



For more **Creative Moment** ideas use this QR code or go to **Crayola.com/CampaignForCreativity** 



